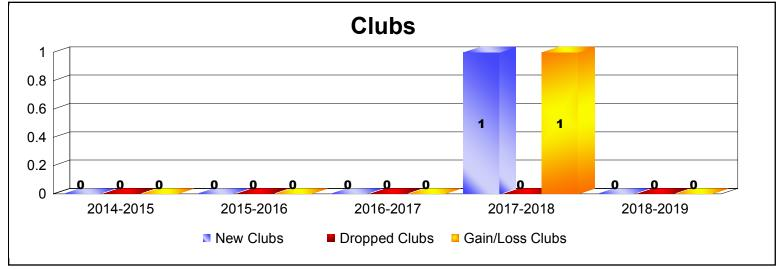
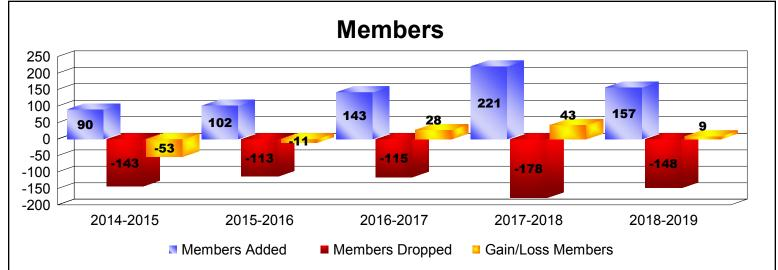
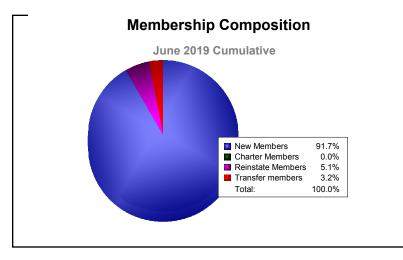
District 22 D

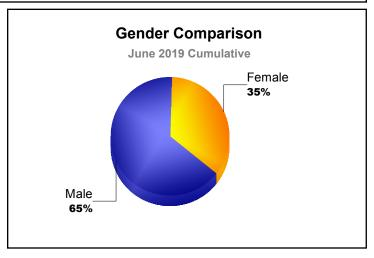
As of June 2019 Cumulative

Year	New Clubs	Dropped Clubs	Gain/ Loss Clubs	New Members	Charter Members	Reinstate Members	Transfer Members	Total Member Added	Total Members Dropped	Gain/ Loss Members
2014-2015	0	0	0	79	1	1	9	90	-143	-53
2015-2016	0	0	0	93	1	5	3	102	-113	-11
2016-2017	0	0	0	136	0	1	6	143	-115	28
2017-2018	1	0	1	150	50	6	15	221	-178	43
2018-2019	0	0	0	144	0	8	5	157	-148	9
Average	0	0	0	120	10	4	8	143	-139	3









MBR0065 Page 1 of 1 10/3/2019 3:07:05PM